VIOLENCE IN THE

PRE-TEST

- 1. Select from below which are types of violence:
 - a) Physical
 - b) Verbal
 - c) Psychological
 - d) All of the above
 - e) None of the above
- 2. What are reportable incidents?
 - a) Only serious ones
 - b) Any acts or threats
 - c)

PRE

PRE-TEST

3. To help prevent acts of violence, it is a good idea to always be aware of your surroundings. (True

DEFINITIONS

Violence:


Any verbal, physical, or psychological threat or assault on an individual that has the intention or results in physical and/or psychological damage

DEFINITIONS 7CBHI®

Workplace:

Any location where the employee is, due to job requirements

Your location is your worksite when out on business



MORE BACKGROUND INFORMATION

Types of threats

Veiled (unsigned notes)

Conditional (do you really want to...)

Direct

MORE BACKGROUND INFORMATION

Reportable act-

Any violence, threat or other aggressive behavior. They must all be reported

POTENTI AL SOURCES

By strangers or vendors

By co-workers

- By students or clients
- By relatives

EFFECTS

Physical injuries eventually heal How does it effect you emotionally?

Can you do your work as well, can you concentrate?

Interruption in business-how long before you return to normal?

How do employees feel back in the office?

Standard is about one year before feeling ÎVUW'hc'bcfa U`"Ï

ADDITIONAL EFFECTS

Increased costs due to:

RISK FACTORS

I solated work areas

Remote locations: on campus or in a building

High-risk environments

Office, campus, or building

RISK FACTORS cont'd

Solo work

(e.g., night class instruction or working late hrs.)

No means of communication

Cell reception?
Is there a receptionist?

RISK FACTORS cont'd

Financial responsibilities Do you make deposits? Nature of service or responsibility

8 c ghi XYbhgÑ[fUXYg XYhYfa]bY financial assistance?

RISK FACTORS cont'd

SAFETY TIPS

DO:

What's wrong with this picture?




Previous Picture:

Your back is to the door. One way in, one way out.

Do you have an office like this? What if someone had a bad performance evaluation in here.

What could you do differently? Move the meeting, rearrange the office? What if this was an office where you interviewed people all the time?

SAFETY TIPS




DO:

Secure your workplace daily Move your vehicle closer or under a light if working late Escort all visitors/vendors in the workplace

SAFETY TIPS

DO:

- Maintain the ability to communicate
- Report all incidents (threats or acts)
- Inform management of restraining orders
- Train all employees



PERSONALITY TRAITS CONT' D

Feelings of rejection
Resists change
Feelings of being picked on
Easily frustrated

■ WHAT TO LOOK FOR...

Obsessive behavior Increased absenteeism Chemical dependency Verbal threats or threatening actions History of discipline problems

WHAT ELSE TO LOOK FOR. . .

Depression & isolation Defensiveness Emotional outbursts Interests in weapons Self-destructive behavior Affiliation with gangs

THINGS TO REMEMBER

- 1. Do NOT get physical
- 2. Do NOT over-react
- 3. Do NOT take the challenge (if someone is picking a fight)
- 4. Be a good listener
- 5. Know what is really being said

MORE THINGS TO REMEMBER

- 6. Give them space
- 7. Watch what you say non-verbally
- 8. Reference self-interest
- 9. Speak of consequences NOT threats

STRATEGY

Form an assessment team GYWifY'U'Wcdm'cZ'I @A Ng'

Provide this training for all employees

STO EBBet EMC Ar

You Play a Role!!!

Recognize warning signs Stay in control Collect information Report all incidents Train all employees

Low self esteem Low productivity Low impulse control Lacks empathy Social withdrawal Feelings of rejection Resists change Feelings of being rejected Easily frustrated. Challenges authority

